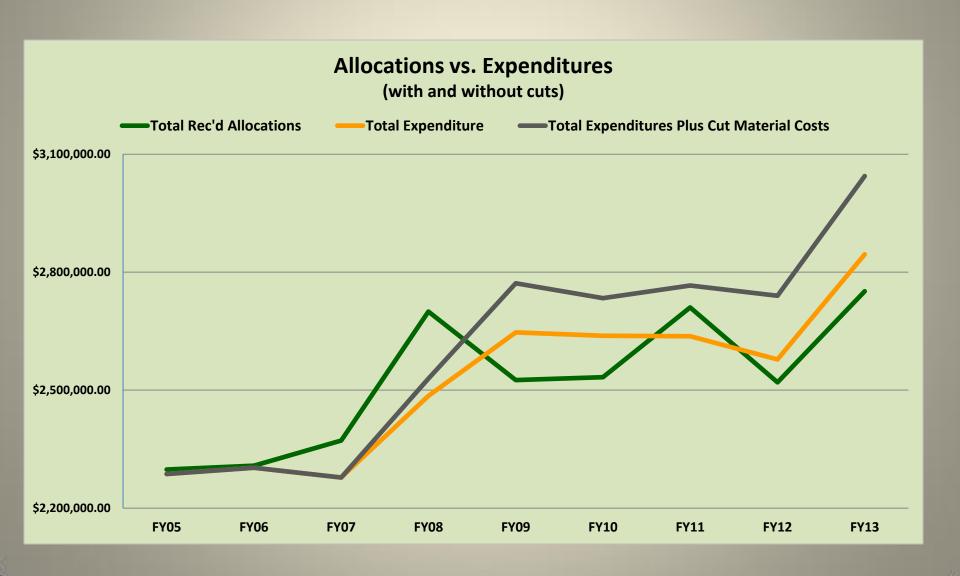
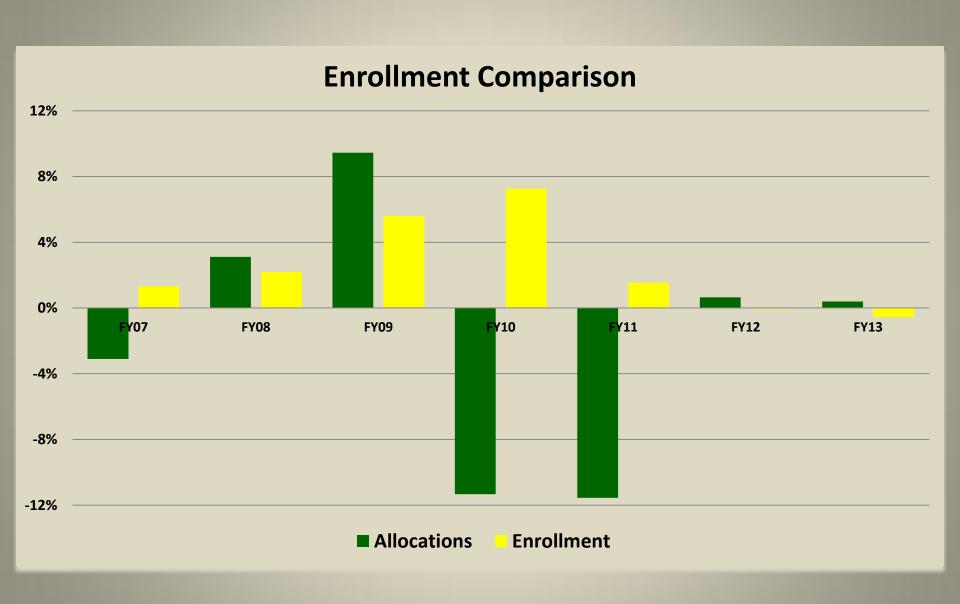
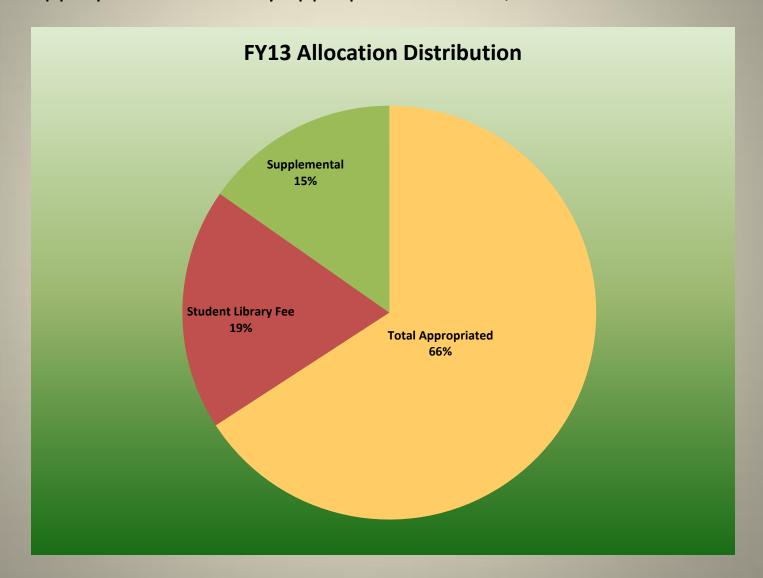
Faculty Senate Library
Committee
Budget Update
September 6, 2012

Total allocations include state appropriations, student library fee, and supplemental from Provost's Office and Colleges



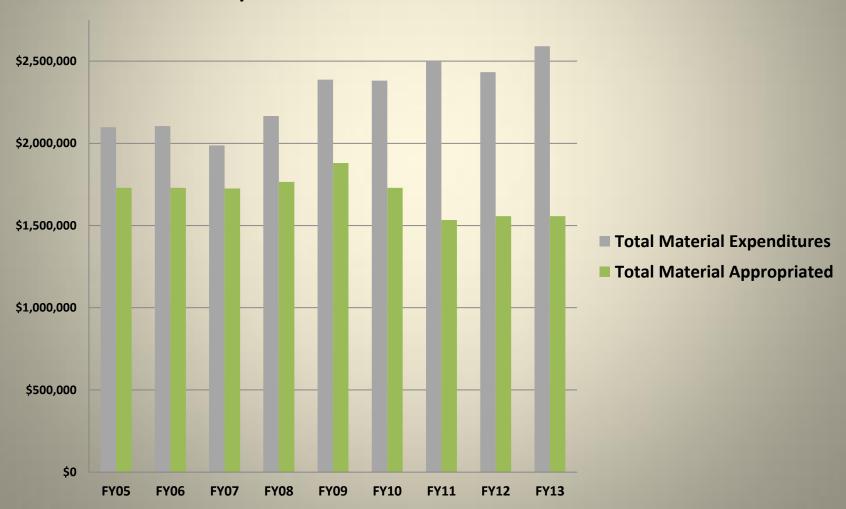


Supplemental Funding: Provost & College Transfers
Student Library Fee: Estimated per enrollment; fund 18815
State Appropriations: Library appropriated dollars; funds 30500 & 30502



Material Budget for FY05-FY13

Material Expenditures vs. Material Allocations for FY05-FY13



Each year supplemental income becomes more important to the Libraries' budget.

(no supplementals included)

Libraries: Expenditures vs. Appropriated Allocations



Total allocations and expenditures vs. total material allocations and expenditures

Libraries: Expenditures vs. Appropriated Allocations for FY5-FY13



FY 2011-2012 Cuts

- In FY11 the Libraries took a 10% cut, which was made permanent in FY12, and lost all salary savings allocations, also eliminating/ impacting services:
 - No appropriated book budget (restricted to endowed accounts)
 - Cut hours at Main Library and Branch Libraries
 - Closed Chemistry Branch to key access only
 - Subscription cuts (local newspapers, print periodicals, microfilm and fiche, continuations)
 - But preserved online database subscriptions

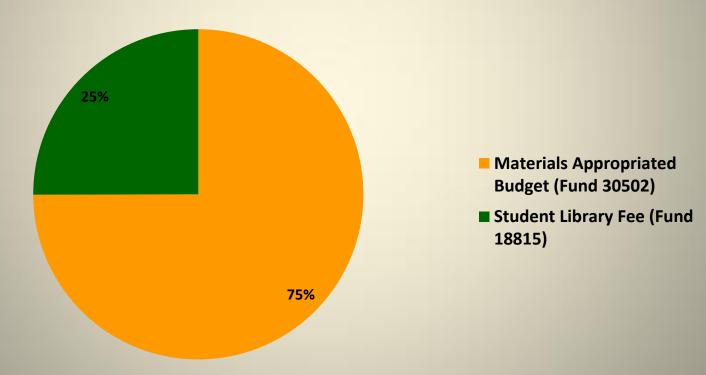
Supplemental Materials Funding

- FY 13: \$420,000 (Provost and Colleges)
- FY 12: \$200,000 (Provost)
- FY 11: \$400,000 (Provost)
- FY 10: \$220,000 (Provost)

FY13 Materials Appropriated vs. Student Library Fee

(total budget \$2,076,970)

Materials Appropriated Budget vs. Student Library Fee



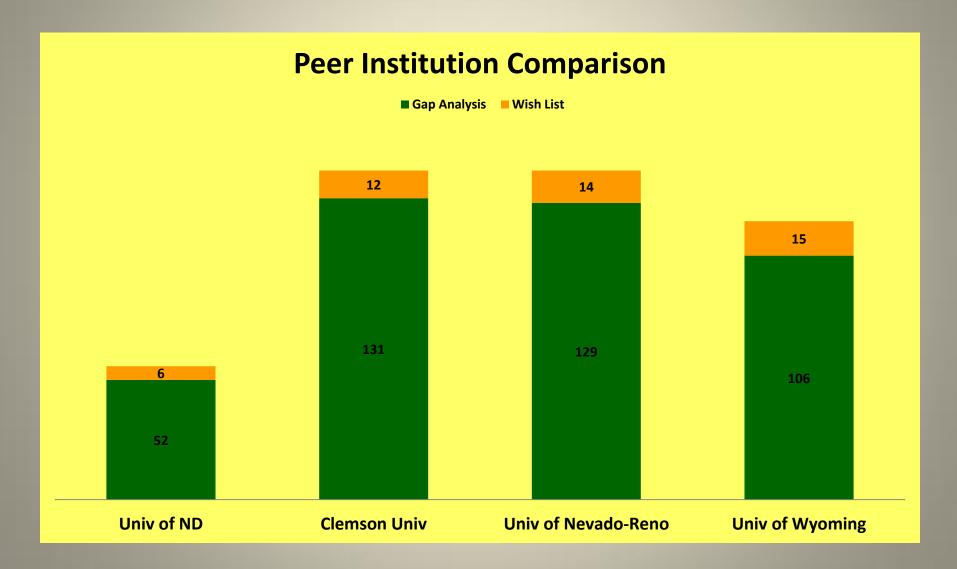
FY 2013 Materials Budget Shortfall

- \$420,000 covered by
 - Provost (\$200,000)
 - Colleges (\$220,000)
- Cut list of print subscriptions \$34,000
- No book budget (4th year)
- Gap Analysis database subscriptions compared with selected peers

Supplemental Materials Funding Student Library Fee

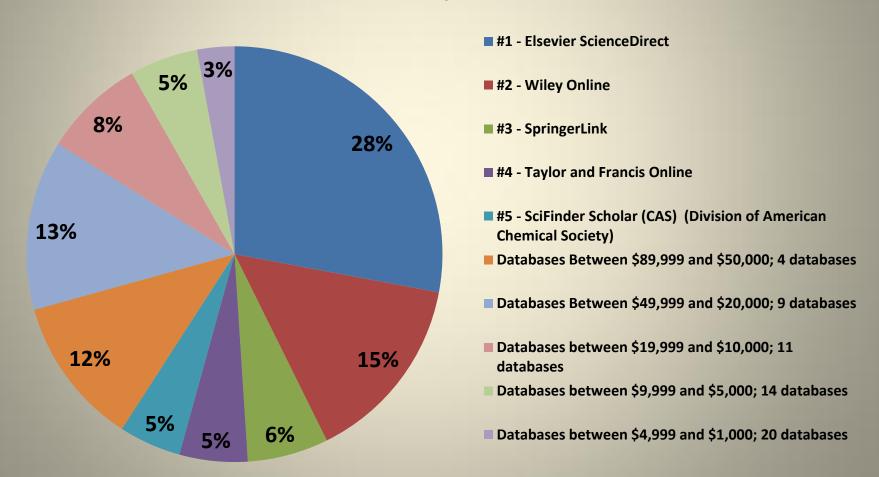
- FY 13: est. \$520,000
- FY 12: \$515, 774
- FY 11: \$517,890
- FY 10: \$256,164

Peer Institution E.R. Comparison



List of top 63 databases: top 5 take up 59% of budget, or approx \$1.2 million

NDSU Libraries' Most Expensive Databases



Next Steps

- Solicit feedback re structural issue from respective colleges and senates for comments/suggestions
- Announcement to faculty
- Discussion with budget office re viable recommendations
- Finalize committee's recommendations
- Present to Provost by end of fall semester
- Dean and librarians will be available to attend any college, department meetings
- Student fee advisory board
- Next committee meeting dates