

01. NARRATIVE

CONTENT

02. ABSTRACT project summary

03. TYPOLOGY

04. GOALS, EMPHASIS & JUSTIFICATION *importance and foresight*

05.SITE INFORMATION background

06. CLIENT description

07.PROGRAM healing garden & roof, therapy & accomadation areas

08.DESIGN STRATEGIES materiality, biophilic design, sustainability

09. SCHEMATIC & PRELIMINARY DESIGN

10.FINAL DESIGN





This thesis proposes the effects of biophilic interaction on people experiencing and struggling with mental health issues. In order to properly treat patients with mental health issues, the psychology behind the architecture designed to promote wellness must be properly and thoroughly understood.

It is well known that the application of Biophilic Design reduces stress, stimulates creativity and clear thinking, improves physical and psychological well-being and accelerates healing. Considering the relentless process of global urbanization, these benefits will become increasingly important in the design of our urban spaces, architecture and interiors.

In addition to what the architecture includes in terms of promoting an overall relationship with the natural environment, less noticeable elements, such as patterns within the architecture must be addressed to create a cohesive and effective design.

The primary focus is designing a building that maximizes the amount and quality of positive interactions with nature. These biophilic relationships, combined with traditional and alternative therapies, will improve the health and healing of patients residing at the treatment facility.

Keywords: biophilia; biophilic design; restorative environment; sustainability; mental health; well-being.

WHAT IS BIOPHILIA?

The world biophilia originates from the greek 'philia' meaning 'love of'. Translating to "love of life" Humans have always been drawn to, dependent on, and fascinated by the natural world.

Biophilia describes the human drive to connect with nature and other living things. Nature's power for humanity can influence our mental health, our hobbies, our travels, and our homes and workplaces.

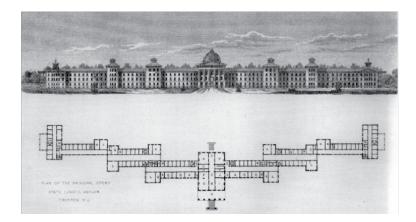
Spending time in nature can have beneficial effects on both physical and mental health. Time spent in green spaces, for instance, is associated with lower levels of stress, improved memory, and heightened creativity. Symptoms depression can decrease adults as outdoor time increases.



The objective is to create an ideal mental health/psychiatric center that is centered around the improvement of the patient's emotional, psychological and physical well-being.

Looking back at the history of psychiatric buildings several asylums were built on linear or hollow-square plans. However, a lot of these asylums started to fail. They were not doing the job they were built to do.

Fast forward, the design approach of psychiatric centers has evolved. With all this, nature also plays a big role: Windows provide views of greenery; landscapes decorated walls, and outdoor areas give patients and staff access to fresh air and sunlight, which is extremely beneficial.





04. GOALS, EMPHASIS & JUSTIFICATION

SHORT TERM GOALS

- Improve mental health of patients
- Design a safe and welcoming space for patients who are struggling
- Bring more attention to biophilic design and its benefits

LONG TERM GOALS


- Create relationship between patients and nature to develop healthy patterns and improve mental health
- Connect building occupants more closer to nature
- Inspire more mental health centers to take on a biophilic design approach



The primary focus is designing a building that maximizes the amount and quality of positive interactions with nature. These biophilic relationships, combined with traditional and alternative therapies, will improve the health and healing of patients residing at the treatment facility.

The positive effects on the health of human beings in response to biophilic design of the built environment have been proven by numerous studies.

Mental health is a crisis that unfortunately is still on the rise. In 2020, about 1 in 5 american adults experienced a mental health issue, 1 in 6 young people experienced a major depressive episode and 1 in 20 americans lived with a serious mental illness.










05. SITE INFORMATION






06. CLIENT DESCRIPTION

This building is designed to be a psychiatric center to accommodate;

Patients struggling with their mental health while on the road to recovery. Psychiatric centers are tailored to people that range from adolescents, adults and elderly people, with a whole range of mental health problems, like depression and anxiety, ptsd, eet.

Healthcare Staff trained to work hard and help you get through what can be a stressful time for you and your family.

Patient Visitors visiting their loved ones want to also be in a safe enviornment.



HEALING GARDEN


space designed to meet the physical, psychological, social and spiritual needs of patients

GREEN ROOF

large green space that provides the same benefits as the indoor healing gardens

THERAPY ROOMS

private, family and group therapy session rooms



07. PROGRAM

PATIENT ROOMS


spacious, private, single bed rooms for patients

STAFF OFFICES

staff area, healthcare information

LOBBY

check-in area for patient and visitors, informtaion provided for anyone seeking inpatient treatment



$\mathbf{R} \mathrel{\mathbf{E}} \mathbf{S} \mathrel{\mathbf{T}} \mathbf{R} \mathrel{\mathbf{O}} \mathbf{O} \mathrel{\mathbf{M}} \mathbf{S}$

male, female, and unisex ada compliant restrooms

STORAGE

storage for healthcare utilities, garden and general building

MAINTENANCE

mechanical room,electrical room,maintenance, janitorial





BIOPHILIC DESIGN

S U S T A I N -A B I L I T Y

MATERIALITY










$T \ U \ L \ I \ P \ W \ O \ O \ D$

ROCK PANEL

CONCRETE

BIOPHILIC DESIGN

The sustainability aspect of biophilic design is crucial for living buildings and environments. Providing green spaces, water features, abundant plants and natural materials creates a host of benefits, including helping to reduce a development's carbon footprint and regulating the temperature of buildings.

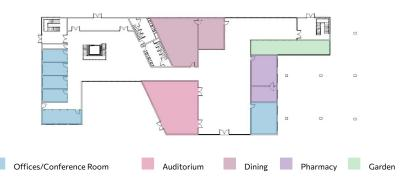


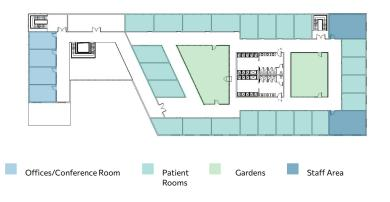
S U S T A I N -A B I L I T Y

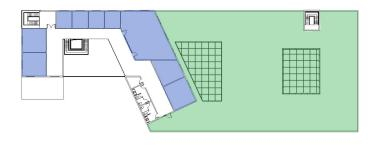
- Allow/Utilize More Natural Lighting in the Building
- Adding a Green Roof
- Installing Water-Efficient Faucets & Faucet accessories
- Passive & Active Sustainable Design











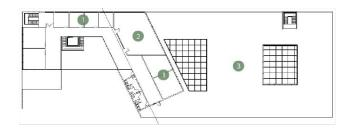










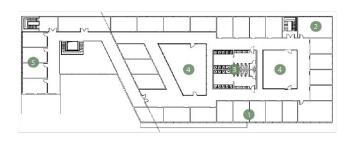


FLOOR 3

- 1. THERAPY ROOMS
- 2. RECREATIONAL ROOM/GROUP THERAPY

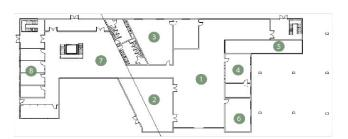
10. FINAL DESIGN

3. GREEN ROOF



FLOOR 2

- 1. INPATIENT ROOMS
- 2. STAFF AREA
- 3. COMMUNAL BATHROOMS
- 4. INDOOR GARDEN
- 5. STAFF OFFICES

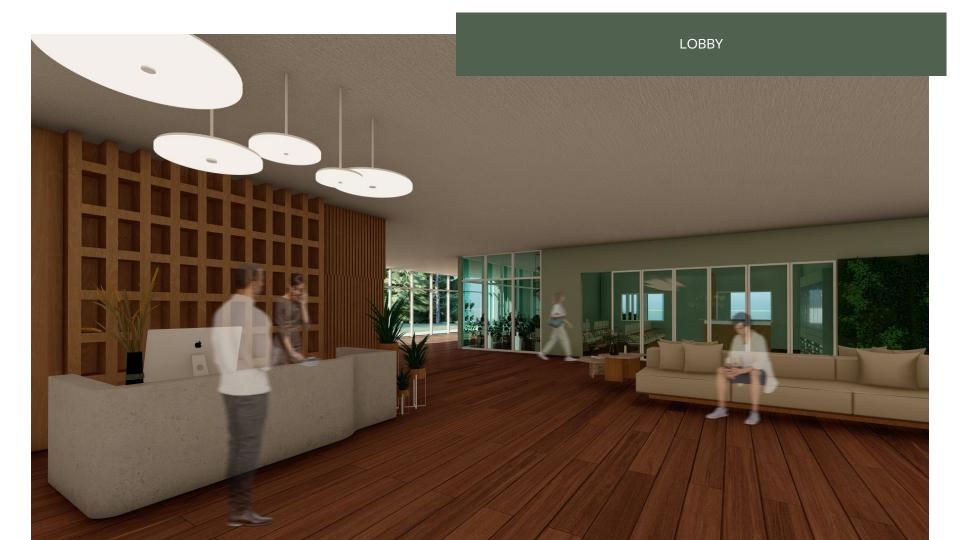



FLOOR 1

- 1. LOBBY
- 2. AUDITORIUM
- 3. DINING
- 4. PHARMACY
- 5. INDOOR GARDEN
- 6. MEETING ROOM
- 7. ATRIUM
- 8. STAFF OFFICES



ATRIUM













THANK YOU